



Dear Students & Educators,

Here is your first high-five for taking the steps towards a more productive and active classroom! Considering to integrate LearnFit[®] Sit-Stand Desks into your classrooms is a great first step in achieving those goals. As we all know, kids are meant to move!

To help you and your schools get started with "rolling out" a LearnFit classroom, we have assembled this Getting Started kit. In it, you'll find background information and ideas on how you could use your LearnFit in your own classroom. You are a pioneer – we hope that you can springboard off of these ideas to create your own truly dynamic environment that's just right for you and your school.

Online Resources:

- LearnFit Product Information
- <u>Ergotron Spotlight Schools:</u> Hear what teachers, administrators and students are saying about their LearnFit experience
- Education Research: Visit this link for the latest sit-stand research in education

Collaborate with us! Follow Us on <u>Twitter</u> with #learnfit or check us out on <u>Facebook</u> and <u>Pinterest!</u>

We hope that you find this kit helpful. We are always open to suggestions and feedback that you may have so please feel free to contact us and share!

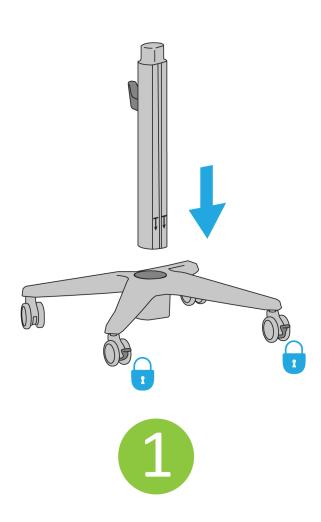
Sincerely, Ergotron's LearnFit Team

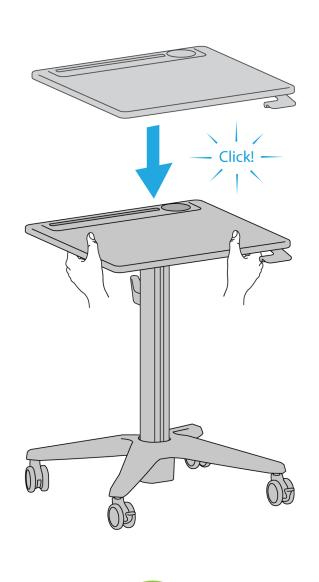






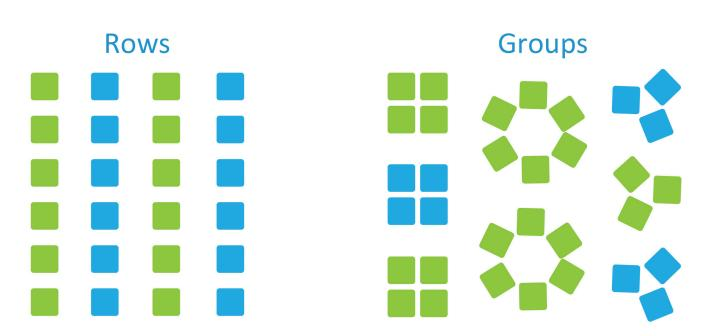
Easy 2-step Assembly






2

Room Layout Ideas













How do we keep our students in motion?

PROBLEM

Today's sedentary lifestyles are affecting our youth and their classroom performance. Compound this with pressures to sacrifice physical education time for more classroom time for the core subjects.

CHALLENGE

How do we increase in-class physical activity to help our students' overall health and performance?

INTRODUCING: THE LEARNFIT® SIT-STAND DESK

Transform classrooms into active learning environments with on-demand height-adjustable student desks.

Studies show that introducing low-level physical activity into the classroom has a positive impact on student health, classroom engagement and academic performance.







INCREASE HEART RATE 1

Oxygen is essential for brain function, and enhanced blood flow increases the amount of oxygen transported to the brain.



Heart Rate

Significant increase in heart rate from seated to standing work = 10 bpm (p = .012)



MAINTAIN INSULIN EFFECTIVENESS 1

The low-level physical activity of standing requires many unconscious muscle contractions, which stimulates insulin signaling, resulting in more effective insulin function and overall more healthy long-term blood/glucose levels. 3



Blood Glucose*

*The concentration of sugar in the blood Seated peak to trough 106 minutes Standing peak to trough 60 minutes



BURN MORE CALORIES 1

Studies show that standing throughout the day instead of just sitting can burn 40 extra calories per hour.

Subjects in the 85th percentile in weight for their age and gender who used the standing desks experienced a 32% increase in calorie expenditure compared with those in the control group. 2



Calorie (kcal) **Expenditure**

Significant increase in calorie expenditure from seated to standing work = 0.7 kcals/minute (p = .014)





CLASSROOM ENGAGEMENT

Maintaining low-level physical activity – such as standing in the classroom – not only has positive health effects, but also results in greater student focus and attention. Increased blood circulation and oxygenation leads to alert and engaged students. "Standing actually improved attention, on-task behavior, alertness and classroom engagement." ²

ACADEMIC PERFORMANCE

Greater focus and engagement during everyday class time builds preparedness, combined with greater alertness during test time helps lead to greater academic performance. Sustained healthy metabolism leads to greater everyday classroom focus, which has a positive effect on test scores. "Children who are more active performed better on standardized tests, and showed greater attention and faster thinking skills than did children who are less active." ⁴

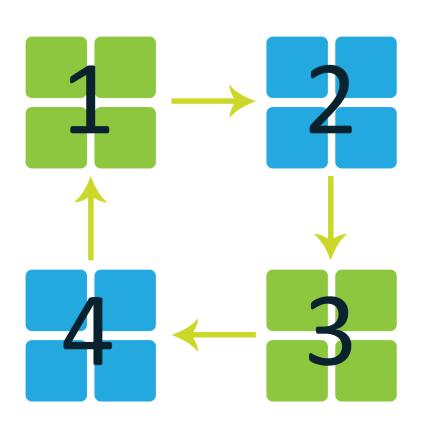
- Encourages healthy student behavior that leads to physica and academic improvements
- Looking sharply down at a digital learning device puts excessive pressure on the neck. PrecisionHeight™ Technology provides a healthier way to learn – students simply adjust the height of the desktop for easier viewing and to help reduce neck strain
- Using the hand lever, each student instantly and intuitively personalizes the desk to his or her preferred height
- No need for school staff to make adjustments before, during or after school hours
- One size fits all height adjustment range is designed for students ages 9 through adult
- Mobile, locking casters easily roll the LearnFit desks to quickly reconfigure classrooms for small group collaborative breakouts, and easily return to full classroom configuration when done
- Tablet slot, water bottle holder and backpack hook included
- Super durable worksurface construction stands up to demanding classroom conditions
- Optional LearnFit Storage Bin provides three separate compartments for storing student supplies; adjustable Classroom Stool supports sit-stand activity
- Assembles in less than 60 seconds; no tools required





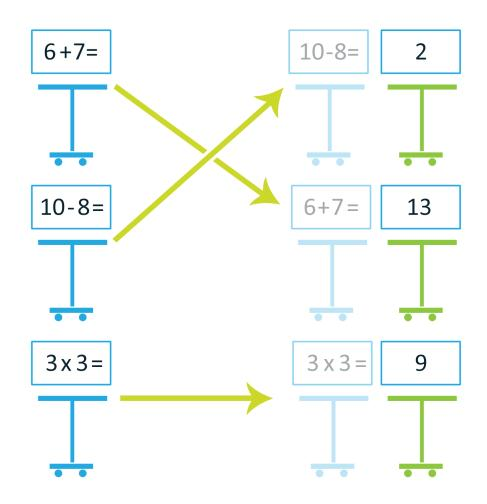
Story Rounds Activity

Divide the class up into 4 groups and give them a story topic. Move the LearnFit desks into your appropriate group. Students in the 1st group will write the first paragraph and then pass on to the next group for them to write the second paragraph and so on. The 1st group should write the final paragraph and can also edit for spelling and punctuation if desired. Then the class reads the story out loud.



Math Matching Game

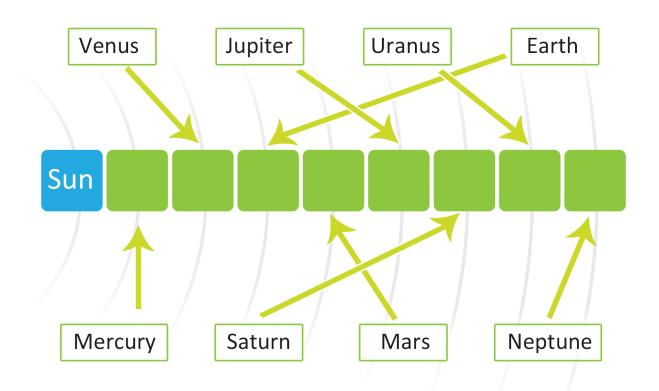
Divide the class in two groups. Give the first group math problems and the second one the answers. Students with the math problems need to move their desk to the students holding the correct answers. Tip: Laminate your cards for future use.





Solar System Game

Line up nine LearnFit desks with the "Sun" card on the 1st one. Pick eight students. Hand each student a card with the name of a planet in random order. Have the students display their cards on the LearnFit desks in order of the solar system. Teach them about rotation around the sun. If space allows, have the students move the desks to rotate around the "Sun" LearnFit.



Research & Presentation Project

Reducing Sedentary Behavior and Introducing Standing into the Classroom and Workplace

Divide the class into 6 small collaborative groups by moving their LearnFit desks to different parts of the classroom. Each group should work together to research, develop content and organize a presentation for an assigned topic below.



Sedentary Trends & Health Impact



The Link Between Physical Activity, Learning & Productivity



Health Benefits of Introducing Standing into the Classroom



The Link Between Physical Activity & Academic Performance



Classroom Benefits of Introducing Standing into the Classroom



Long Term Benefits of Reducing Sedentary Behaviors

A delegate from each group should work together to develop an introduction and conclusion to the presentation. For the final group presentations, LearnFit desks can be rolled to form a "U" to focus on presenting classmates.



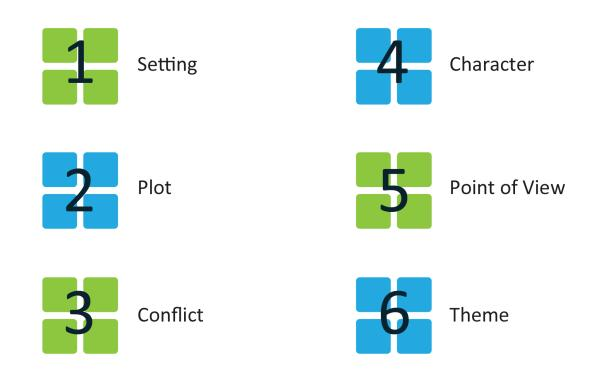
Tip: This would make a good article for the school newspaper.



Language Arts

Short Story Analysis

Divide the class into 6 groups to analyze different aspects of short stories or other literature. Within each group, have students sound-off 1 through 4. Each group begins discussing the assigned element. After a short time, the teacher calls out for those numbered 1/2/3/4 to rotate around the room clockwise to the next literary element group to join and contribute to that discussion.







It helps me pay attention longer,
because when I'm sitting it's easier
for me to doze off, and when I'm
for me to doze off, and when I'm
standing it keeps my energy up.

Kara



Kara 8th Grader Montera Middle School Oakland, CA My experience is that it's a fundamentally unreasonable thing that we ask kids to do from K through 12.



Krishna 8th Grade Math Teacher Montera Middle School Oakland, CA



Some students can sit for hours and that's great, but others can't. So having a system that allows students to be standing and having energy flowing without being disruptive is great.



Ashanti Assistant Principal Montera Middle School Oakland, CA



I like how you can change the height of the desk to make it personalized to you.



Noah 8th Grader Montera Middle School Oakland, CA



It gives you more energy because you're not just sitting down.



paloma 8th Grader Montera Middle School Oakland, CA



The mobility aspect has opened so many doors.



4th Grade Teacher
Belle Terre
Elementary School
Dalm Coast, Fi







Resources





@Ergotron

education.ergotron.com

For LearnFit case studies and product information



ErgotronInc





#LearnFit
see our spotlight on
the classroom board

juststand.org

For research on the benefits of standing and moving in the classroom



#LearnFit

For more information, or to read these studies yourself, visit www.JustStand.org



¹ University of Chester BBC Study, Cardiovascular and metabolic markers among office workers when standing vs. sitting, Dr. John Buckely et. al., 2013

² The Impact of Stand-Biased Desks in Classrooms on Calorie Expenditure in Children, Benden, Blake, Wendel, Huber, published in American Journal of Public Health, August 2011

³ Minimal Intensity Physical Activity (Standing & Walking) of Longer Duration Improves Insulation Action and Plasma Lipids More than Shorter Periods of Moderate to Vigorous Exercise (Cycling) in Sedentary Subjects When Energy Expenditure is Comparable, Duvivierkr, Schaper, Bremers, van Crombrugge, Menheere, Kars, Savelberg, Maastricht University, Department of Internal Medicine, Maastricht University Maastricht Centre, Maastricht, the Netherlands

⁴ Educating the Student Body: Taking Physical Activity and Physical Education to School, The Institute of Medicine of the National Academies

Action Plan for Students

What you can do to take a stand against sitting.

 Create a PSA (Public Service Announcement) video about sitting disease. Remember, have fun with it!
 You could go retro and make the video in black and white like the old-school PSAs. Or maybe have a very serious person in a suit warning you against some crazy scenario (think sitting in a chair all day makes it easier for the zombies to catch you).



- Write an article for your school paper or newsletter about the benefits
 of standing more throughout the day. Or why you think it would be cool
 to have LearnFit in your classroom.
- If you already have LearnFit in your classroom, send a care package
 to other schools in your district to get them excited about the standing
 movement. You could include any videos or newspaper stories you
 created, as well as letters or quotes from your friends on why they like
 standing. Don't forget to include some swag in the package like pins
 or stickers.
- Share! The best way to get the word out is to talk about it.



Notes / Doodles



education.ergotron.com