

CATALOG, ENGLISH (APAC) APRIL 2024

# Moving you forward

Research and customer feedback show that freedom to move while working leads to better health, greater productivity and a more positive attitude. At Ergotron, our mission has always focused on transforming static workplaces into dynamic environments that allow our customers to thrive. This means moving people forward by improving how they work, learn, play and care for others.

Whether in office, home, healthcare or educational settings, Ergotron is respected for industry-leading, professional-grade products. Our ergonomic movement solutions are designed for the rigors of a commercial audience, engineered for durability and tested to performance excellence. We are proud to hold more than 200 patents for unique product innovations and to have received countless accolades and awards.

Your input remains a crucial component in our product development process and your loyalty tells us we're continuing to move you in the right direction.

Thank you for your continued trust in the Ergotron brand.



OFFICE		5		CareFit Slim Carts	42
	WorkFit-TX	6		CareFit Pro Carts	43
	WorkFit Corner	6		Light-duty StyleView Carts	46
	WorkFit-TL	8		Documentation StyleView Carts	46
	WorkFit-Z Mini	9	MEDICAL CARTS	Med Delivery StyleView Carts	47
WORKFIT	WorkFit-S	10	MEDICAL CARTS	Telemedicine StyleView Carts	47
	WorkFit-LX	13		StyleView Accessories	48
	WorkFit-C	13		Drawer Configurations	49
	WorkFit Elevate Wall Desk			LiFeKinnex	50
	Worki it Lievate Wair Desk	14		eKinnex	51
	TRACE Mounts	16		CareFit Enclosure	52
	HX Desk Arms	22		CareFit Combo Wall Mounts	54
	LX Desk Arms	24		StyleView Wall Mounts	54
	Multi-Monitor Configurations	25	WALL MOUNTS		59
DESK MOUNT	LX Desk Arms, Dual	26	WALL MOONTS	StyleView Vertical Lifts	60
MONITOR ARMS	MXV Desk Arms	30		Neo-Flex Wall Mounts	60
	MX Desk Arm	31		200 Series Wall Mount	60
	Neo-Flex Desk Arms	31		200 Series Wall Mount	00
	NX Monitor Arm	31	CHARGING SYSTEMS		61
	Desk Stands	32	FRUGATION		<b>CF</b>
	Tablet Mounts	33	EDUCATION		65
	HX Wall Arms	35		LearnFit	66
	LX Wall Arms	36		TeachWell	66
	MXV Wall Arms	36	SERVICE & SUPPORT		67
WALL MOUNT	Keyboard Arm	36	SERVICE & SUPPORT		
MONITOR ARMS	MX Wall Arm	37			
	Additional Wall Arms	37			
	Projector Mount	39			
MOBILE WORKING		40			
	Neo-Flex Carts & Workspaces	40			
	Neo-Flex Mobile MediaCenters	40			
HEALTHCARE		41			



The way we work has changed, so companies need to invest in spaces that meet the needs of every generation. Through movement, Ergotron eliminates constraints and transforms sedentary office environments into active spaces that inspire creativity and long-term results.

#### Sit-Stand Workstations THE BROADEST PORTFOLIO FOR THE PERFECT FIT

#### Monitor Mounts WELL-BEING IS WITHIN AN ARM'S REACH

#### WORKFIT DESK CONVERTERS

Every body and every workspace is different. With the widest selection of styles, sizes and accessories, Ergotron's WorkFit family of sit-stand solutions helps employees find their best fit. The ability to easily go from sitting to standing and back again allows employees to choose how they work to reclaim the energy they need to feel and perform at their best.



#### **Tabletop Desk Converters**



#### The new standard: WorkFit-TX

Thoughtfully designed to offer advanced ergonomics out-of-the box, the WorkFit-TX fits more users with an X-shaped lift that folds close to your desk to keep the right monitor-to-keyboard-tray spacing. With a height-adjustable, back-tilt keyboard that sits below the worksurface, this ultra-low sit-stand workstation delivers leading ergonomics when sitting and standing.

Lift	50.8 cm
Weight Capacity	18.2 kg
Worksurface Dimensions	81 x 68.5 cm
Keyboard Tray Dimensions	71 x 20 cm

Part Number / Color / Availability 33-467-921 / Black / APAC (except Japan)




## Right-angle power play: WorkFit Corner

Don't cut corners. Use them. The WorkFit Corner Standing Desk Converter turns unused space into a productive right-angle power play. It offers more worksurface and the largest keyboard tray of any WorkFit. The notched worksurface hugs 90-degree cube or office walls to slide into this previous dust collector space.

Lift	38 cm
Weight Capacity	15.9 kg
Worksurface Dimensions	91.4 x 60 cm
Keyboard Tray Dimensions	91 x 33 cm

Part Number / Color 33-468-921 / Black



#### **Tabletop Desk Converters**



#### Large worksurface: WorkFit-TL

WorkFit-TL transforms everyday offices into dynamic, active workspaces. This sit-stand desktop converter offers easy, crank-free height adjustment and holds up to 18.1 kg of office essentials on a large worksurface. It moves straight up and down for more stability and to keep your space, your space.

Lift	38 cm
Weight Capacity	4.5–18.1 kg
Worksurface Dimensions	95 x 58.4 cm
Keyboard Tray Dimensions	69 x 28 cm

Part Number / Color 33-406-085 / Black WORKFIT TABLETOP DESK CONVERTERS USE AN OUT-OF-THE-BOX DESIGN TO GET YOU STANDING IN MINUTES

#### WorkFit Monitor Kits



Single LD Monitor Kit

Single HD Monitor Kit



Dual Monitor Kit



LCD & Laptop Kit







#### Woodgrain finish: WorkFit-Z Mini

Lift	31.8 cm
Weight Capacity	11.3 kg
Worksurface Dimensions	78.7 x 40.2 cm
Keyboard Tray Dimensions	62 x 23 cm

Part Number / Color 33-458-917 / Dove Grey



#### Front-Mount Desk Converters



Advanced ergonomics: WorkFit-S with Worksurface

This height-adjustable standing desk easily attaches to your desktop and adds a worksurface that stays with you as you sit or stand.

Typical LCD Size	Single LD $\leq 30''$
Typical LCD Size	Single HD $\leq 30''$
Typical LCD Size	$Dual \le 24''$ each
Lift	See website
Weight Capacity	See website
Worksurface Dimensions	23" x 15" (58.5 x 38 cm)
Keyboard Tray Dimensions	27" x 9" (68.5 x 22.6 cm)

Part Number / Color Single LD 33-350-200 / Black Single HD 33-351-200 / Black Dual Monitor 33-349-200 / Black Dual Monitor 33-349-211 / White

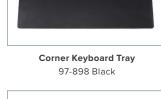
#### WorkFit-S Accessories



Grommet Mount 97-649-085



Small CPU Holder 80-063-200 Black







Dual Monitor Double-Hinged Bow 98-101-009 Black

#### WorkFit Accessories



Anti-Fatigue Floor Mat Neo-Flex Large 98-076 WorkFit Large 97-620-060





#### Rear-Mount Desk Converter



### Flexible design: WorkFit-LX

With the WorkFit-LX standing workstation, you get to choose exactly where you place both your monitor (even large screens!) and your keyboard as you sit or stand. The modular and flexible design fits any space while upping your ergonomic comfort.

Typical LCD Size	≤ 42″
Lift	51 cm
Weight Capacity	LCD 3.2–11.3 kg
Weight Capacity	Keyboard ≤ 2.2 kg

Part Number / Color 45-405-026 / Polished Aluminium

office	

#### Full Desks



#### Innovative computer cart: WorkFit-C

Lift	63.5 cm
Weight Capacity	Single LD $\leq$ 11.3 kg
Weight Capacity	Single HD $\leq$ 14.7 kg
Weight Capacity	Dual ≤ 14.7 kg
Worksurface Dimensions	60.6 x 58 cm

Part Number / Color

Single LD 24-215-085 / Black & Grey Single HD 24-216-085 / Black & Grey Dual Monitor 24-214-085 / Black & Grey



#### Wall Workstation



#### Elevate your work experience: WorkFit Elevate™ Wall Desk

Raise the bar on wellness, productivity and collaboration with the WorkFit Elevate Wall Desk. This modern wall mount reimagines underused spaces as a flexible workstation for individual work or collaboration in office common areas, healthcare clinic spaces and more. The height-adjustable surface easily adjusts from sit to stand, providing the full BIFMA height range of 66 cm for comfortable working. The flip-down worksurface opens up even more space, and it arrives fully assembled to make install a breeze.

Lift	66 cm
Weight Capacity	≤ 18.2 kg
Worksurface Dimensions	Width 71 cm Height 103 cm Depth 55 cm

Part Number / Color 24-804-5893 / Snow White & Mendota Maple 24-804-5894 / Snow White & Walnut Hills


Elevate engine (Snow White) available with two woodgrain laminate options





Walnut Hills

Mendota Maple





#### SHAPE A NEW WORK EXPERIENCE

The innovative TRACE Monitor Mount adapts to the ergonomic needs of each employee to create agile workspaces at home or in the office that effortlessly shift between users and tasks to encourage healthy movement, productivity and a collaborative spirit.

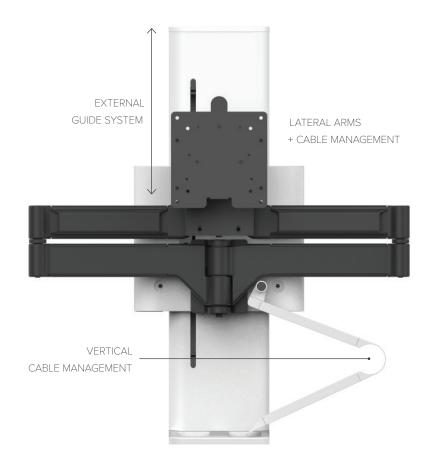








#### Embrace the Technology of Movement<sup>™</sup> to improve workplace comfort, collaboration and productivity.



A productive and comfortable workday depends on a personalized set-up that offers employees the freedom to choose how they work best. TRACE embraces movement by tracing the path from individual to collaborative work, always returning to the natural home position.

Intuitive adjustment using patented Constant Force<sup>™</sup> Technology positions screens at an ergonomic height for comfortable working in dedicated or shared workspaces. Integrated cable management reduces clutters with a compact base that maintains valuable workspace. The flexible design accommodates future technology changes with a 15-year warranty to get more from your investment.





Clamp Kits

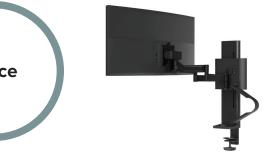




Slim Profile 98-490-224 (Matte Black) 
 Slim Profile
 0

 98-490-216 (White)
 98-492-0

Grommet 98-492-009 (Matte Black)



#### Embrace your next move: TRACE Single Monitor Mount with Panel Clamp

This innovative mount adapts to how each user works and feels their best to create ergonomic, flexible workspaces. It intuitively adjusts between tasks and postures, always returning to the natural home position.

Typical LCD Size	≤ 38″
Lift	28 cm
Weight Capacity	3–9,8 kg

Part Number / Color 45-630-216 / White 45-630-224 / Matte Black



TRACE Dual Monitor Mount with Panel Clamp

Typical LCD Size	≤ 27″
Lift	28 cm
Weight Capacity	3.7–9.8 kg

Part Number / Color 45-631-216 / White 45-631-224 / Matte Black

Conversion Kits



Single 47-109-224 (Matte Black)



Dual 47-110-224 (Matte Black)







#### MEET OUR MOST POPULAR MONITOR ARMS

Our professional-grade monitor arms add comfort, productivity and space to every work area. Rigorous quality requirements exceed the industry standards for cycle, load and tip testing to create quality, ergonomic solutions for your office that last.









Easy adjustment and long-lasting dependability with innovative coiled-spring technology

#### DESK MOUNT MONITOR ARMS



#### Premium, Innovative Design



#### Work and play reimagined: HX Desk Arm with HD Pivot

Combines our popular HX Desk Monitor Arm with our HX Heavy-Duty Tilt Pivot accessory to give gamers and office professionals an immersive viewing experience on ultra-wide, curved displays.

intersive viewing experience	on alla mae, carrea aispiay
Typical LCD Size	≤ 49″
Lift	29.2 cm
Weight Capacity	Wide curved displays 15.2–30.4 cm deep and weighing 12.7–19.1 kg
45-647-2	ber / Color 16 / White / Matte Black
HX Heavy-D	uty Tilt Pivot
Add to HX Desk or Wall Moni +15 / -5 d	itor Arms to tilt large monitors degrees.
Typical LCD Size	≤ 49 <i>″</i>

Typical LCD Size	≤ 49″
Til	+15° / -5°
Weight Capacity	12.7–19.1 kg

Part Number / Color 98-540-216 / White









#### Adaptable as you: HX Desk Arm

With the HX Desk Monitor Arm, you can reposition large monitors weighing up to 19 kg while still enhancing your workspace with a sleek design. Add a dual monitor and handle kit or triple monitor bow kit to up your screen count and your productivity. Your monitor stays within your workspace with a rotation stop that limits the range to 180°.

Typical LCD Siz	e ≤49″
Lit	ft 29.2 cm
Weight Capacit	iy 9–19 kg

Part Number / Color 45-475-026 / Polished Aluminium 45-475-216 / White 45-475-224 / Matte Black



#### HX Desk Dual Arm

Typical LCD Size	≤ 32″
Lift	29.2 cm
Weight Capacity	2.3–8 kg per monitor

Part Number / Color 45-476-026 / Polished Aluminium 45-476-216 / White 45-476-224 / Matte Black





## HX Triple Monitor Kit

Upgrade an HX arm to hold three monitors.

Typical LCD Size	≤ 26″
Lift	29.2 cm
Weight Capacity	1–4.6 kg per monitor

Part Number / Color 98-009-026 / Polished Aluminium 98-009-216 / White

#### **Extensive Range Of Motion**



#### Easy adjustment: LX Desk Arm, Single

Place your screen where you need it for each project, and then reclaim a space full of opportunities by folding the arm and pushing it aside during a much-needed screen break. Tall pole option provides greater range of vertical positioning.

Typical LCD Size	≤ 34″
Lift	33 cm
Weight Capacity	3.2–11.3 kg

Part Number / Color 45-241-026 / Polished Aluminium 45-490-216 / White 45-241-224 / Matte Black Tall Pole 45-295-026 / Polished Aluminium Tall Pole 45-537-216 / White Tall Pole 45-537-224 / Matte Black



24

#### Grommet Mount Accessory: LX Desk Arm, Single 98-034 LX Desk Arm, Single, Tall Pole Version 98-035 See all compatible products online

Tablet Accessory



Lockable Tablet Mount 45-460-026



#### Work sitting or standing: LX Sit-Stand Desk Arm, Single

Easily place large monitors, mid-sized TVs and all-in-one computers up to 30 lbs to work sitting or standing. Integrated cable management tucks cords under the arm and out of sight. Keep your technology secure by anchoring the base.

Typical LCD Size	See website
Lift	51 cm
Weight Capacity	Single 3.2–11.3 kg
Weight Capacity	HD 6,4–13,6 kg

Part Number / Color Single 45-360-026 / Polished Aluminium Single HD 45-384-026 / Polished Aluminium FIND YOUR BEST VIEW. SAVE DESK SPACE AND DISCOVER YOUR MOST **PRODUCTIVE SELF** 



#### LX Multi-Monitor Arm Configurations

#### **Dual Monitors:**


LX Dual Side-by-Side & LX Dual Direct

LX Dual Stacking & LX Stacking Tall Pole

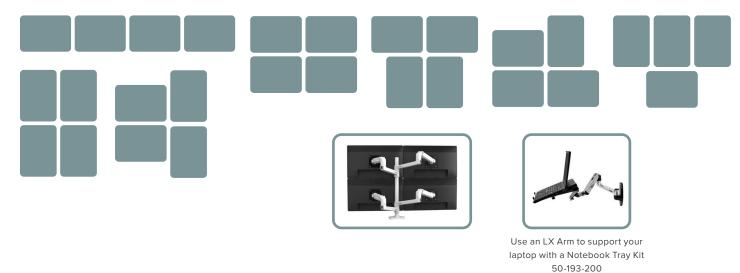


#### Triple Monitors: LX Dual Stacking Tall Pole + LX Arm, Extension & Collar Kit





#### Quadruple Monitors: LX Dual Stacking Tall Pole + LX Arm, Extension & Collar Kit



LX Dual Stacking Tall Pole



#### Side-by-Side Or Low Angle Views

#### Low-Profile Monitor Crossbar



#### Find your best view: LX Dual Side-by-Side Arm

The LX Dual Side-by-Side Arm was designed for side-by-side or low angle screen views. Easily position your dual monitors for the best views, while freeing up your desktop for office essentials. The dual arm extends LCDs or laptops up to 64 cm with an extension range of 46 cm.

Typical LCD Size≤ 27"Lift33 cmWeight Capacity3.2–9.1 kg per arm

Part Number / Color 45-245-026 / Polished Aluminium 45-491-216 / White 45-245-224 / Matte Black



Grommet Mount Accessory: White LX Dual Side-by-Side Arm 98-035 (grommet mount included with Polished Aluminium arm)



#### Lift monitors together: LX Dual Direct Arm

The low-profile monitor crossbar uses a compact range of motion to keep your space, your space. With an individual per monitor weight range of 1–5 kg and a total weight range of 1.8–9.9 kg, LX Dual Direct supports a wide variety of monitors. Move two screens even easier with the Dual Direct Handle Kit accessory.

.,,,,,,,,,,,,,,,,,,,,,,,,,,,,,,,,,,,,,,	≤ 25″
Lift	33 cm
Weight Capacity	0.9–5.0 kg per arm

Part Number / Color 45-489-026 / Polished Aluminium & White 45-489-216 / White 45-489-224 / Matte Black






Dual Direct Handle Kit Accessory: 98-037-062 White 98-037-224 Matte Black Grommet Mount Accessory: 98-034









### Stack LCDs Or Position Side-by-Side



#### Easily rotate one or both screens: LX Dual Stacking Arm

This dual monitor mount lets you position each screen separately for a new level of flexible working. Project wrapped up? Reclaim a space full of opportunities by folding the arms and pushing them aside during a much-needed screen break.

Typical LCD Size	≤ 24″
Lift	33 cm
Weight Capacity	3.2–9.1 kg per arm

Part Number / Color 45-248-026 / Polished Aluminium 45-492-216 / White 45-492-224 / Matte Black





Notebook Tray Kit included with Polished Aluminium LX Dual Stacking Arm; for all other LX Dual Stacking Arms, order kit separately 50-193-200 (Black) Grommet Mount Accessory: 98-035 See all compatible products online





#### LX Dual Stacking Arm, Tall Pole

Typical LCD Size	≤ 40″
Lift	33 cm
Weight Capacity	Two arms: 6.4–20 kg
Weight Capacity	Three arms: 9.6–20 kg Four arms: 12.7–20 kg See website for details

Part Number / Color 45-549-026 / Polished Aluminum 45-509-216 / White 45-509-224 / Matte Black

#### Add a third or fourth display: LX Arm, Extension and Collar Kits





97-940-026 Polished Aluminum 98-130-216 White 98-130-224 Matte Black

#### Slim Profile With Rotation Control



#### Sleek and lightweight: MXV Desk Arm

The sleek and lightweight MXV Desk Monitor Arm incorporates a modern V-shaped design to create a stable yet flexible platform for screens up to 9.1 kg. With a slim profile, MXV offers 33 cm of height adjustment, up to 49 cm monitor extension, integrated tilt and moreall on a convenient swivel base.

Typical LCD Size	≤ 34″
Lift	33 cm
Weight Capacity	3.2–9.1 kg

Part Number / Color 45-486-026 / Polished Aluminium 45-486-216 / White 45-486-224 / Matte Black



#### MXV Desk Dual Arm

Typical LCD Size	≤ 24″
Lift	33 cm
Weight Capacity	3.2–9.1 kg per arm

Part Number / Color 45-496-026 / Polished Aluminium 45-496-216 / White 45-496-224 / Matte Black



Included: Shallow 2-piece desk clamp

Grommet Mount Accessory: Desk Monitor Arm 98-110

Desk Dual Monitor Arm 98-111





office

#### Heavy Monitor Mount



#### For large monitors: MX Desk Arm



Part Number / Color 45-214-026 / Polished Aluminium

#### **Neo-Flex Arms**



#### Versatility and value: Neo-Flex Extend LCD Arm



Typical LCD Size	≤ 24″
Lift	20 cm
Weight Capacity	≤ 8.2 kg

Part Number 45-174-300 / Silver



#### **Essential features**



#### Affordable quality: NX Monitor Arm

Create a neat, productive workspace at home or in the office with this affordable monitor arm that's easy to set up and backed by Ergotron's trusted reputation for quality. The single monitor arm fits a wide variety of monitors up to 8 kg and 34".

Typical LCD Size	≤ 34″
Lift	19.9–44.7 cm
Weight Capacity	0–8 kg







NX Monitor Arm Notebook Tray Accessory 50-193-200



#### **Desk Stands**



#### Take back your workspace: DS100 Desk Stands, Dual

Typical LCD Size	See website
Weight Capacity	Horizontal 14 kg each
Weight Capacity	Vertical 10.4 kg each

Part Number / Color Horizontal 33-322-200 / Black Vertical 33-091-200 / Black



#### Multi-display productivity: DS100 Desk Stands, Triple & Quad

Typical LCD Size	Triple Monitor $\leq 21''$
Typical LCD Size	Quad Monitor $\leq 24''$
Weight Capacity	≤ 14 kg each

Part Number / Color Triple Monitor 33-323-200 / Black Quad Monitor 33-324-200 / Black



Set your screen height for comfortable working: Neo-Flex Monitor Stand



Part Number / Color 33-310-060 / Black & Silver



#### Supports two widescreen monitors: Neo-Flex Dual Monitor Lift Stand





#### Lift, turn and tilt: Neo-Flex Notebook Lift Stand



Part Number / Color 33-334-085 / Black



32



office



#### Mount a CPU and monitor: Neo-Flex All-In-One Lift Stand

Typical LCD Size	≤ 24″
Lift	13 cm
Weight Capacity	2.7–7.2 kg

Part Number / Color Secure Clamp 33-338-085 / Black

#### **Tablet Mounts**



#### Keep your technology secure: Lockable Tablet Mount

Typical Tablet Size	13.5–22 cm x 20–30.6 cm
Typical Screen Size	7.9–13″
Maximum Tablet Depth	2.3 cm
Weight Capacity	≤ 2.3 kg

Part Number / Color 45-460-026 / Silver





#### WALL MOUNT MONITOR ARMS

#### Premium, Innovative Design



#### Adaptable as you: HX Wall Arm

With the HX Wall Monitor Arm, you can reposition large monitors weighing up to 42 pounds while still enhancing your workspace with a sleek design. Add a dual monitor and handle kit or triple monitor bow kit to up your screen count and your productivity. Your monitor stays within your workspace with a rotation stop that limits the range to 180°.

Typical LCD Size	≤ 49″
Lift	29.2 cm
Weight Capacity	9–19 kg

Part Number / Color 45-478-026 / Polished Aluminum 45-478-216 / White



#### HX Wall Dual Arm

Typical LCD Size	≤ 32″
Lift	29.2 cm
Weight Capacity	2.3–8 kg per monitor

Part Number / Color 45-479-026 / Polished Aluminum 45-479-216 / White


office	)





#### HX Heavy-Duty Tilt Pivot

Not just for gamers, this tilt pivot upgrades an HX arm, providing stability and flexibility for professionals who prefer large or curved displays at home or in the office.



#### **Style Meets Functionality**



#### **Unparalleled Range Of Motion**



#### Easy adjustment: LX Wall Arm

Place your screen where you need it for each project, and then reclaim a space full of opportunities by folding the arm and pushing it aside during a much-needed screen break.

Typical LCD Size	≤ 34″
Lift	33 cm
Weight Capacity	3.2–11.3 kg

Part Number / Color 45-243-026 / Polished Aluminium 45-243-216 / White 45-243-224 / Matte Black



#### Work sitting or standing: LX Sit-Stand Wall Arm

This versatile arm can be used in a variety of applications: attach a smaller monitor for use within a sit-stand workstation or add a large display up to 11.3 kg to position digital signage.

Typical LCD Size	Sit-stand $\leq 43''$
Typical LCD Size	Sit-stand HD $\leq 50''$
Lift	50.8 cm
Weight Capacity	Sit-stand 3.2–11.3 kg
Weight Capacity	Sit-stand HD 6.3–13.6 kg

Part Number / Color Sit-stand 45-353-026 / Polished Aluminium Sit-stand HD 45-383-026 / Polished Aluminium

#### Stable and flexible: MXV Wall Arm

The MXV Wall Monitor Arm incorporates a modern V-shaped design to create a stable yet flexible platform for screens up to 9.1 kg. With a slim profile, MXV offers 13" (33 cm) of height adjustment, up to 63 cm monitor extension, integrated tilt and more.

Typical LCD Size	≤ 34″
Lift	33 cm
Weight Capacity	3.2–9.1 kg

Part Number / Color 45-505-026 / Polished Aluminium 45-505-216 / White 45-505-224 / Matte Black

#### **Keyboard Arm**



#### Build a complete ergonomic space: LX Wall Keyboard Arm

Type freely on the stable platform that easily adjusts to the most comfortable working height. The back-tilt keyboard tray keeps wrists neutral for comfortable typing, while helping prevent common office injuries.

Keyboard Tray Size	44.6 x 24 cm
Lift	33 cm
Lift	Sit-stand 51 cm
Weight Capacity	≤ 2.3 kg

Part Number / Color 45-246-026 / Polished Aluminium Sit-stand 45-354-026 / Polished Aluminium

#### Heavy Monitor Mount



#### For large monitors: MX Wall Arm

The sleek MX LCD Arm accommodates larger monitors and all-in-one computers weighing up to 13.6 kg.

Typical LCD Size	≤ 42″
Lift	13 cm
Weight Capacity	6.4–13.6 kg

Part Number / Color 45-228-026 / Polished Aluminium







#### Additional Wall Mounts!



#### 200 Series

Typical LCD Size	Dual ≤ 22″ each
Typical LCD Size	$Pivot \le 38''$
Typical LCD Size	Wall Mount $\leq 38''$
Weight Capacity	Dual 5.9 kg each
Weight Capacity	Pivot 11.3 kg
Weight Capacity	Wall Mount 11.3 kg

Part Number / Color Dual Monitor 45-231-200 / Black Monitor Pivot 45-232-200 / Black Wall Mount 1 extension 45-233-200 / Black Wall Mount 2 extensions 45-234-200 / Black



#### LX Wall Mount Swing Arm & Pivot

 Typical LCD Size
 ≤ 49"

 Weight Capacity
 22.7 kg

Part Number / Color HD Swing Arm 45-268-026 / Polished Aluminium Monitor Pivot 45-269-009 / Polished Aluminium



#### 100 Series

Typical LCD Size	≤ 38″
Weight Capacity	Single Pivot ≤ 11.3 kg
Weight Capacity	Double Pivot ≤ 10.4 kg

Part Number / Color Single Pivot 47-092-800 / Black or Grey Double Pivot 47-093-800 / Black or Grey





#### Tilting & Low Profile Mount

Typical LCD Size	TM Tilting $\ge 32''$
Typical LCD Size	TM XL Tilting $\ge 42''$
Typical LCD Size	WM Low Profile $\ge 32''$
Typical LCD Size	WM XL Low Profile $\ge 42''$
Weight Capacity	≤ 79 kg

Part Number / Color TM Tilting 61-143-003 / Silver TM XL Tilting 61-142-003/ Silver WM Low Profile 60-604-003 / Silver WM XL Low Profile 60-602-003 / Silver



#### SIM90 Signage Mount

Typical LCD Size	≥ 32″
Weight Capacity	≤ 47.6 kg

Part Number / Color 60-600-009 / Black



#### Glide Wall Mount

Typical LCD Siz	ze	$LD\text{-}X \leq 42''$
Typical LCD Siz	ze	HD 30-55"
Typical LCD Siz	ze	VHD 46-63"
L	ift	LD-X 25.4 cm
L	ift	HD 46 cm
L	ift	VHD 40.6 cm
Weight Capaci	ty	LD-X 5.4–13.6 kg
Weight Capaci	ty	HD 9.1–18.1 kg
Weight Capaci	ty	VHD 20.4–32 kg

Part Number / Color LD-X 61-113-085 / Black HD 61-061-085 / Black VHD 61-128-085 / Black

#### FX30 Wall Mount

Deet Number / Color		
Weight Capacity	≤ 13.6 kg	
Typical LCD Size	≤ 37″	

Part Number / Color 60-239-007 / Black



#### Interactive Arm

Typical LCD Size	$LD \leq 42''$
Typical LCD Size	HD 30-65"
Typical LCD Size	VHD 40-90"
Lift	51 cm
Weight Capacity	LD 3.2–11.3 kg
Weight Capacity	HD 8.2–18.2 kg
Weight Capacity	VHD 15.9–31.8 kg

Part Number / Color LD 45-361-026 / Polished Aluminium HD 45-296-026 / Polished Aluminium VHD 45-304-026 / Polished Aluminium







#### Neo-Flex Cantilever Mount

Typical LCD Size	$VHD \le 63''$
Typical LCD Size	UHD ≥ 37″
Weight Capacity	$VHD \leq 36.3 \text{ kg}$
Weight Capacity	$UHD \leq 54.4 \text{ kg}$

Part Number / Color VHD 45-385-223 / Black UHD 61-132-223 / Black



#### Neo-Flex Wall Mount, ULD

Typical LCD Size	13–32″
Weight Capacity	≤ 18.1 kg

Part Number / Color 97-589 / Black







#### **Ceiling Mount**



#### *Endless tilt and pitch adjustment: Neo-Flex Projector Ceiling Mount*

Weight Capacity ≤ 18.1 kg

Part Number / Color 60-623 / Black

#### MOBILE WORKING Height-adjustable options for any industry

YEAR ARRANT



#### Add movement to any space: Neo-Flex LCD & Laptop Cart

Typical LCD Size	$LCD \leq 27''$
Typical LCD Size	Laptop 12–17" laptop
Lift	LCD 68.6 cm
Lift	Laptop 50.8 cm
Weight Capacity	$LCD \leq 11.8 \text{ kg}$
Weight Capacity	Laptop ≤ 6.8 kg

Part Number / Color LCD Cart 24-206-214 / Two-tone Grey Laptop Cart 24-205-214 / Two-tone Grey



#### Widen your view: Neo-Flex WideView WorkSpace

Typical LCD Size	Single 42"
Typical LCD Size	Dual≤22″
Lift	51 cm
Weight Capacity	Single 7.3–13.6 kg
Weight Capacity	Dual 2.7–6.4 kg each

Part Number / Color Single Monitor 24-189-055 / Two-tone Grey Dual Monitor 24-194-055 / Two-tone Grey



#### Digital signage that moves: Neo-Flex Mobile MediaCenter

Typical LCD Size	LD 27-60"
Typical LCD Size	VHD 37-75"
Typical LCD Size	UHD 50-80"
Lift	51 cm
Weight Capacity	LD 11.3–22.7 kg
Weight Capacity	VHD 22.7-40.9 kg
Weight Capacity	UHD 40.9–54.4 kg

Part Number / Color LD 24-190-085 / Black VHD 24-191-085 / Black UHD 24-192-085 / Black Accessories Camera Shelf 97-491-085 MMC VESA-CPU Mount 97-527-009 healthcare

Caregivers have many distractions that take their focus away from patients—technology should not be one of them. Ergotron products remove constraints from how caregivers work with technology to help reduce burnout and to improve the patient experience. Together, we are moving care forward.

> Carts CONFIGURATIONS TO FIT YOUR WORKFLOWS

Wall Mounts GET MORE FROM YOUR SPACE

Charging Cabinets POWER UP YOUR TECHNOLOGY

and more!



#### Accessories: Neo-Flex Cart & Workspace





NF Cart Handle & Basket Kit 97-545

NF Cart Wire Basket Kit 97-544



80-105-064

Universal CPU Holder



NF Cart Laptop Vertical Kit 97-546



# **CAREFIT**<sup>M</sup>SLIM Ultra-lean Documentation Cart

5 YEAR WARRANTY

# **CAREFIT**PRO *Full-featured & Customizable Medical Cart*

The CareFit<sup>™</sup> Pro Medical Cart sets a new standard in resimercial design and supports calming, healing environments for caregivers and patients alike. A flexible open architecture system reliably adapts to future and current workflows with ease. Integrated, cloud-based software simplifies fleet management, helps improve uptime and alleviates power anxiety.

- 1 180° pan for monitor and keyboard
- 2 Touchscreen user interface
- 3 High-capacity configurable drawer system can be added
- 4 Infinite brake mechanism enhances patented Constant Force™ technology for improved usability; electric lift also available
- 5 Integrated 320Wh LiFe battery
- 6 Durable, 12.7 cm dual-wheel casters
- 7 Optional LifeKinnex Power System (245Wh)
- 8 Cantilever monitor mount for focal depth adjustability and full access to worksurface
- 9 LED lighting located on the base, keyboard and worksurface for working in dark environments
- 10 Neutral-angle, dual-grip handle design for improved push/pull/lift ergonomics
- 11 Integrated 7-port USB hub for data and power
- 12 Technology enclosure
- 13 Enclosed cable management
- 14 Flex-platform accessory mounting system
- 15 Promote uptime with eKinnex<sup>™</sup> software for proactive fleet management

Multiple drawer accessories

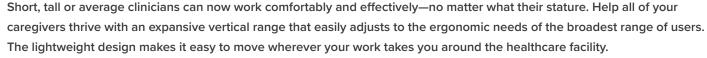
# es

#### CareFit Pro Medical Cart

Typical LCD Size	Up to 27" or 9.1 kg
Lift	68.6 cm: 56 cm + 12.7 cm independent monitor lift
Worksurface Dimensions	35.6 x 40.6 cm, expandable to 35.6 x 58.4 cm
Base Footprint Dimensions	50.8 x 53.3 cm

#### Part Number / Color / Availability

Electric Lift Technology C52-2201-3 / White & Warm Grey / UK, HK, SG Electric Lift Technology C52-2201-4 / White & Warm Grey / AU, NZ Electric Lift Technology C52-2201-5 / White & Warm Grey / CN Constant Force Lift Technology C52-1201-3 / White & Warm Grey / UK, HK, SG Constant Force Lift Technology C52-1201-4 / White & Warm Grey / AU, NZ Constant Force Lift Technology C52-1201-5 / White & Warm Grey / CN



**CareFit Slim 2.0 LCD Carts** offer a pull-out keyboard and large worksurface to support large all-in-one computers and monitors, with no-drawer and one-drawer models available.

- 1 Designed for lean IT configurations, including micro PC + LCD or AIO 21–27" weighing up to 9.1 kg
- 2 Telescopic lift provides an additional 13 cm of monitor height adjustment
- 3 Spacious worksurface is 52.5 x 36.3 cm
- 4 Slide-out keyboard tray and pull-out mouse tray (left or right side) hides under the keyboard tray when not in use
- 5 Offers easy height adjustability with the pull of a lift handle
- 6 Includes an accessory shelf for a scanner, printer or wipes
- 7 Lift engine offers an expansive vertical range of 74–119 cm
- 8 Easily add a LiFeKinnex power system
- 9 Compact cast aluminum base with durable finish; includes three-function 10.2 cm casters



**CareFit Slim Laptop Carts** fit laptops and two-in-one A pull-out cable storage tray keeps cords out of sight, and a slide-out power brick holder offers easy access to power options.

- 1 CareFit Slim Laptop Security Bracket keeps your laptop from sliding, while helping protect important equipment
- 2 Integrated storage area and pull-out cable storage tray with quick connect hardware
- 3 Worksurface is 53.3 x 35.3 cm
- 4 Triple-stage lift engine offers an expansive vertical range of 61.4–124.7 cm
- 5 Super-compact cast aluminum base with durable finish; includes three-function 10.2 cm casters



Typical LCD Size	Designed for lean IT confi gurations, including micro PC + LCD (≤27") or AIO 21–27" weighing 2.3–9.1 kg
Lift	44.5 cm
Base Footprint Dimensions	46 x 42 cm

Part Number / Color No Drawer C50-3500-0 / White & Warm Grey 1 Drawer C50-3510-0 / White & Warm Grey

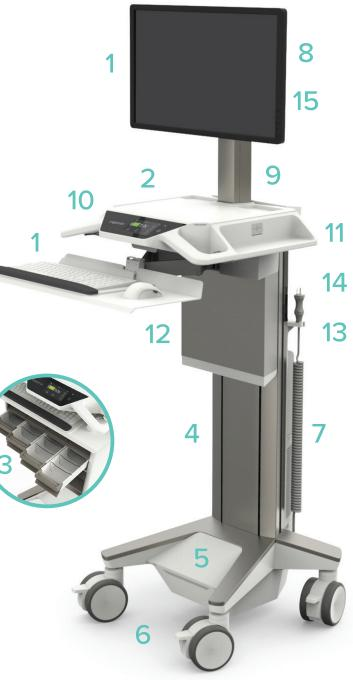
#### CareFit Slim Laptop Cart

≤ 17.3″
62.5 cm
48 x 37 cm
6

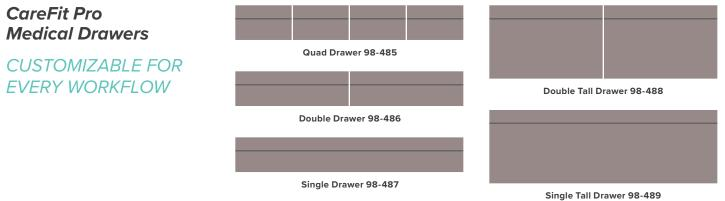
Part Number / Color No Drawer C50-1100-0 / White & Warm Grey











Supports Imprivata identity and access management.





#### **Build Your CareFit Pro Cart:** Accessories To Enhance Your Workflow



Direct Install T-Nut Kit 98-432



Bin 98-438



Slotted Shelf 98-436



Document Holder Replacement for standard cart feature 98-433





Wipes Holder 98-435



Worksurface Expansion Kit 98-437



Rear Document Holder Replacement for standard cart feature 98-434





# **STYLEVIEW**<sup>TM</sup> *Customisable Carts To Fit Your Workflows*

Ergotron's StyleView medical carts and wall-mount workstations support care everywhere by using movement to enhance critical workflows and satisfaction for both caregivers and patients. Our customizable products are designed to create positive patient experiences and help exceed patient engagement objectives.

Through ergonomic designs and intuitive features, StyleView workstations adapt to the needs throughout a caregiver's shift, while responding to the unexpected.

#### Light-duty Documentation Carts

**Point-of-care Documentation Carts** 





StyleView S-Tablet Cart, SV10 for Microsoft Surface SV10-1800-0

**StyleView** Tablet Cart, SV10 SV10-1400-0



StyleView Laptop Cart, SV10 SV10-1100-0



StyleView Pole Cart 24-818-211



healthcare

#### Point-of-care Medication Delivery Carts & Telemedicine Carts

Choose monitor mount: LCD arm LCD pivot Laptop

Choose non-powered or powered: *Lithium Iron Phosphate (LiFe)* Choose drawer

configuration Choose accessories: Additional storage See pages 48–49

Add a certified service program



**StyleView 43 Series** LCD arm version shown Non-powered Pre-configured with drawers

Part numbers vary by country and power requirements. Use our helpful finder tool at styleview.ergotron.com/finder



Part numbers vary by country and power requirements. Use our helpful finder tool at styleview.ergotron.com/finder StyleView Carts

LCD Arm $\leq 24''$
LCD Pivot $\leq 24''$
Laptop ≤ 17″
LCD Arm 68.6 cm
LCD Pivot 63.5 cm
Laptop 51 cm
56.7 x 50.2 cm
43 x 53.3 cm

Part Number / Color See website





StyleView 44 Series LCD pivot version shown Powered with LiFe battery Pre-configured with drawers



StyleView Telemedicine Accommodate your workflow of cameras, monitors and equipment

	Certification Standard	Certification Mark	Grounded Plug & Outlet
Hong Kong/ Malaysia/ Singapore	IEC 60601-1	Not Applicable	United Kingdom BS 1363
China	IEC 60601-1	Not Applicable	GB2009-1 GB1002-1
Australia/ New Zealand	IEC 60601-1	C-Tick	Australian AS NZS 3112

#### Build Your Styleview Cart: Accessories To Enhance Your Workflow



SV43/44 Envelope Drawer 97-853



SV Dual Monitor Kit\* 98-030



SV Camera Shelf\* 97-776-194



SV IV Pole Clamp Kit 97-632



SV Rear VESA Mount Kit 97-512-009



SV Wire Basket Large 98-135-216



SV Storage Bin 97-740



Utility Shelf 97-507-216



T-Slot Wipes Holder 98-450



SV 3-Function Caster 98-069



Large Utility Shelf 97-540-053



SV Ethernet Side Cover LCD 97-855 Laptop 97-856



SV Scanner Shelf\* 97-780-194



Mini PC Mount\* 80-107-200



SV Telemedicine Bin\* 97-854



Pan Pivot Kit 97-650



SV Front Tray 98-134



SV Height-Adjustable Keyboard Arm for SV LCD Carts 97-827



Universal CPU Holder\* 80-105-064



Scanner Holder 97-543-207



97-702









2 Drawers 1 primary, single 1 supplemental, single



3 Drawers 1 primary, single 2 supplemental, single



15 Drawers 1 primary, triple 4 supplemental, triple







K-Slot Lock Kit

SV Tasklight 97-754-002



Storage Bin







1 Drawer 1 primary, single







2 Tall Drawers 1 primary, double tall





#### **Build Your Styleview Cart: Numerous Drawer Configurations**



4 Drawers 1 primary, triple 1 supplemental, single



2 Drawers 1 primary, double

#### Drawer Security

Choose from manual key lock drawers or electronic locking drawer systems (with PINs) for secure and efficient non-controlled medication management, reducing the chance fo errors. Supports pharmacy mode, allowing all drawers to be unlocked simultaneously.



6 Drawers 1 primary, triple 1 supplemental, triple



1 Tall Drawer 1 primary, single tall







#### POWER LIFE-CHANGING CARE

- Safe battery chemistry
- Longer battery cycle life
- Quick charging time
- Easy to connect

.....

Simple attachment system

Alleviate power anxiety on medical carts with this innovative battery system designed to support multiple workflows, including hot swap or on-cart charging. The three-part system—battery, smart battery dock and optional external four-bay charger—minimises downtime by monitoring battery run-time with a LCD screen and using the unique magnetic connection feature for an easy swapping process.

Power Output	AC
Battery Type	Lithium-Iron Phosphate (LiFe)
Battery Capacity	245Wh
Charge Time	1.75 hours
Run Time	5–8 hours (typical load)
Battery Weight	6.7 lbs (3 kg)

Part Number / Availability LiFeKinnex Battery 98-246 Battery not included with Smart Battery Dock & 4-Bay Charger LiFeKinnex Smart Battery Dock 98-251 / SG, MY LiFeKinnex Smart Battery Dock 98-253 / AU, NZ LiFeKinnex Smart Battery Dock 98-255 / JP Optional LiFeKinnex 4-Bay Charger 98-261 / SG, MY Optional LiFeKinnex 4-Bay Charger 98-263 / AU, NZ Optional LiFeKinnex 4-Bay Charger 98-265 / JP Certification


UN/DOT 38.3, IEC 62133, WEEE, Conflict Minerals Act, REACH, RoHS





#### CLOUD-BASED FLEET MANAGEMENT FOR MEDICAL CARTS

- and StyleView carts
- significantly reduce or eliminate cart downtime
- Monitoring helps improve battery life expectancy
- Provides real-time insight into usage patterns, drawer access, battery charge/life and more
- Easy to get, fast to implement





• Secure, web-based software application that monitors and manages your fleet of CareFit

- Seamless and centralised fleet management provides comprehensive cart data to
- · Software operates separately from patient records to reduce concerns with HIPPA compliance

## **CAREFIT**<sup>TM</sup> Low Profile Wall Enclosure



Space is in high-demand in healthcare environments. With the CareFit Enclosure, you have more room to provide the best patient care. The wall-mount workstation lets caregivers work comfortably sitting or standing in crowded patient rooms or hallways.

- The low-profile design stays close to the wall and folds when not in use to open up more space
- Lock code with up to 10 digits keeps patient data and technology secure
- Interchangeable laminate options let you customise the look to design stylish, healing spaces for your organisation





#### CareFit Enclosure

Typical LCD Size	$\leq 27''$ See website
Lift	51 cm
Weight Capacity	≤ 23.5 10.7 kg

Part Number / Color 61-367-060 / Matte Black 61-367-030 / Snow White Accessory / Part Number / Color Laminate 98-419-891 / Walnut Heights Laminate 98-419-888 / Fonthill Pear Laminate 98-419-889 / Phantom Ecru Laminate 98-419-889 / Phantom Cocoa Laminate 98-419-887 / Wild Cherry Laminate 98-419-906 / Manitoba Maple Vertical Scanner Bracket 98-425-060 / Matte Black Vertical Scanner Bracket 98-425-030 / Snow White Horizontal Scanner Bracket 98-424-060/ Matte Black





# Enclosure available in black or white with six woodgrain laminate options



Walnut Heights



Phantom Cocoa



Fonthill Pear



Wild Cherry





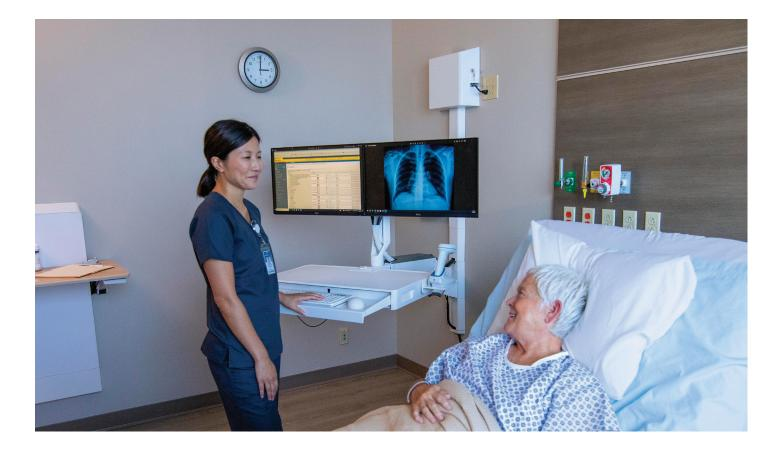
Manitoba Maple

# **CAREFIT**<sup>TM</sup> *Combo System*





Support genuine patient connections and help reduce the risk of errors with the modular CareFit Combo System that enables an efficient and comfortable documentation experience at the point of care. Easy screensharing, one-hand stowing and intuitive access to tools allow nurses to focus on patient care. The design enhances healing spaces with concealed cable management that promotes infection control, serviceability and uptime for IT teams.





#### CareFit Combo System

Typical LCD Size ≤ 27" See website Lift 51 cm Weight Capacity LCD: 3.6–10 ку Worksuface: 0.68 kg LCD: 3.6–10 kg

> Part Number / Color System 45-618-251 / White System with Worksurface 45-619-251 / White



CareFit Combo Arm

Lift 51 cm
Weight Capacity LCD: 3.6–10 kg Worksuface: 0.68 kg

Part Number / Color Arm 45-621-251 / White Arm with Worksurface 45-622-251 / White Provides *nurses* with renewed control over individual workflows and health to help facilitate efficient documentation and foster patient relationships.

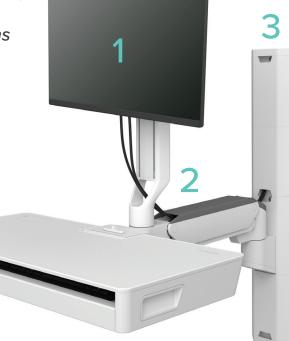
Hidden cable management and simple cord access makes it easy for *IT teams* to maintain or upgrade workstations so they can efficiently get the job done.

#### **MODULAR – FULL-MOTION – CUSTOMIZABLE**

- 1 Personalized, ergonomic monitor positioning for each user with 180° of pan and 5" (13 cm) of independent adjustment
- 2 Provides up to 65" (165 cm) of reach by using an extender for documentation at a patient's bedside or in a private space
- 3 Wall Track covers create a clean, streamlined look with hidden cabling
- 4 Space-saving design easily folds when not in use to open up more work area
- 5 Support neat, healing spaces with concealed cable management that enhances infection control
- 6 Enable efficient, secure access with space for an RFID employee badge reader
- 7 Offer greater visibility to data by upgrading the workstation to hold two LCD monitors











#### Large accessory portfolio fits your unique needs



Top-Mount Scanner Holder, VESA Attach 98-649-251 Supports efficient workflows with hands-free scanning



CareFit Combo Wireless Scanner Bracket 98-549-251 Supports efficient workflows with installation on either side




CareFit Combo Scanner Bracket 98-551-251 Supports efficient workflows with installation on either side



CareFit Combo Signature Pad Holder 31-018-216 Keeps larger printers in reach to maximize time with patients; installs anywhere on Wall Track



Printer Bracket for Wall Track, Large 98-647-251 Keeps larger printers in reach to maximize time with patients; installs anywhere on Wall Track



Printer Bracket for Wall Track 98-578-251 Keeps printer in reach to maximize time with patients; installs on either side



CareFit Combo Dual Monitor Kit 98-650-251 Displays more information at once with two screens up to 24 inches (61 cm) each



#### Multiple configurations to fit any workflow



CareFit Combo System with Large Printer Bracket, Signature Pad Holder, Short Extender, Top-Mount Scanner Holder and CPU Tray



CareFit Combo System with Dual Monitor Kit, Printer Bracket , Signature Pad Holder, Short Extender, Wireless Scanner Bracket and CPU Wall Cabinet



CareFit Combo System with Worksurface, Signature Pad Holder, Top-Mount Scanner Holder, Wireless Scanner Bracket, Extender and CPU Tray



CareFit Combo Extender 98-547-251 Provides extra reach and flexibility for larger care applications




CareFit Combo Extender, Short 98-648-251 Provides extra reach and flexibility for smaller care applications

34" Wall Track


31-018-216

Enables a sturdy installation;

required for CareFit Combo Arm



**CPU Wall Cabinet** 98-543-251 Clean design keeps CPU secure and extra cables and power brick out of view



CareFit Wall Track 34" Covers 98-609-030 Hides cabling for a neat look and supports infection control



CareFit Combo CPU Tray 98-548-251 Saves valuable wall space by installing under the worksurface







CareFit Combo System with Worksurface, Large Printer Bracket, Signature Pad Holder, Short Extender, Top-Mount Scanner Holder and CPU Tray



CareFit Combo System with Worksurface, Dual Monitor Kit, Large Printer Bracket, Signature Pad Holder, Wireless Scanner Holder, Extender, CPU Wall Cabinet





#### StyleView Combo System with Worksurface

#### Typical LCD Size ≤ 24"

Lift 64 cm maximum Weight Capacity See website

#### Part Number / Color

Pan & Small CPU Holder & Wall Track 45-594-026 / Polished Aluminium & Black Pan & Small CPU Holder & Wall Track 45-594-216 / White Pan & Medium CPU Holder & Wall Track 45-595-026 / Polished Aluminium & Black Pan & Medium CPU Holder & Wall Track 45-595-216 / White Medium CPU Holder & Wall Track Small CPU Holder & Wall Track



#### StyleView Combo System

Typical LCD Size	≤ 24″
Lift	64 cm maximum
Weight Capacity	See website

Part Number / Color Medium CPU Holder & Wall Track 45-271-026 / Polished Aluminium Small CPU Holder & Wall Track 45-273-026 / Polished Aluminium Medium CPU Holder & Wall Track 45-273-216 / White Small CPU Holder & Wall Track 45-273-216 / White

#### **StyleView Vertical Lifts**



#### StyleView Sit-Stand Vertical Lift

Typical LCD Size	≤ 24″
Lift	45.7 cm
Weight Capacity	Patient Room 3.6–15 kg
Weight Capacity	High Traffic Area 2.3–13.6 kg

Part Number / Color Patient Room 61-080-062 / White Patient Room 61-080-085 / Black High Traffic Area 61-081-062 / White High Traffic Area 61-081-085 / Black

#### **StyleView Wall Mounts**



#### StyleView Combo Arm with Worksurface

Typical LCD Size	≤ 24″
Lift	64 cm maximum
Weight Capacity	See website

Part Number / Color (Wall Track not included) Pan 45-583-026 / Polished Aluminium & Black Pan 45-583-216 / White



#### StyleView Combo Arm

Typical LCD Size	≤ 24″
Lift	64 cm maximum
Weight Capacity	See website

#### Part Number / Color (Wall Track not included) 45-266-026 / Polished Aluminium & Black 45-266-216 / White





#### StyleView Vertical Lift

Typical LCD Size	≤ 24″
Lift	22.9 cm
Weight Capacity	Patient Room 3.6–15 kg
Weight Capacity	High Traffic Area 2.3–13.6 kg

Part Number / Color

Patient Room 60-609-216 / White Patient Room 60-609-195 / Black High Traffic Area 60-593-216 / White High Traffic Area 60-593-195 / Black





#### Neo-Flex Dual Monitor Wall Mount & Keyboard Wall Mount

Typical LCD Size	≤ 24″
Lift	_
Weight Capacity	≤ 22.7 kg 11.3 kg per pivot Keyboard 2.3 kg
Part Number / Color	

Monitor Mount 28-514-800 / Grey & Black Keyboard Mount 45-403-062 / Grey





#### 200 Series Combo Arm

Typical LCD Size	≤ 24″
Lift	13 cm
Weight Capacity	LCD 2.7–8.2 kg; keyboard, mouse & barcode scanner 2.3 kg
Part Number / Color 45-230-216 / White 45-230-200 / Black	
<b>S</b> YEAR	

#### Neo-Flex Wall Mount Lift

Typical LCD Size	≤ 27″
Lift	12.7 cm
Weight Capacity	2.7–7.2 kg

#### Part Number / Color 60-577-195 / Black





#### LX Sit-Stand Wall Mount System

Typical LCD Size	≤ 42 <i>″</i>
Lift	51 cm
Weight Capacity	3.2–11.3 kg

#### Part Number / Color Medium CPU Holder 45-358-026 / Polished Aluminium Small CPU Holder 45-359-026 / Polished Aluminium



#### LX Wall Mount System

Typical LCD Size	≤ 32″
Lift	33 cm
Weight Capacity	3.2–11.3 kg

Part Number / Color Medium CPU Holder 45-247-026 / Polished Aluminium Small CPU Holder 45-253-026 / Polished Aluminium 45-551-216 / White White CPU Holder Ordered Separately Thin Client Mount 80-107-216 / White Small CPU Holder 80-063-216 / White Vertical Universal CPU Holder 97-468-216 / White




## Durable Flexible Efficient Innovative

Harness the limitless potential of interactive, digital learning. Ergotron's professional-grade ChargeFit charging systems fit your changing technology, education spaces and ever-changing school days.

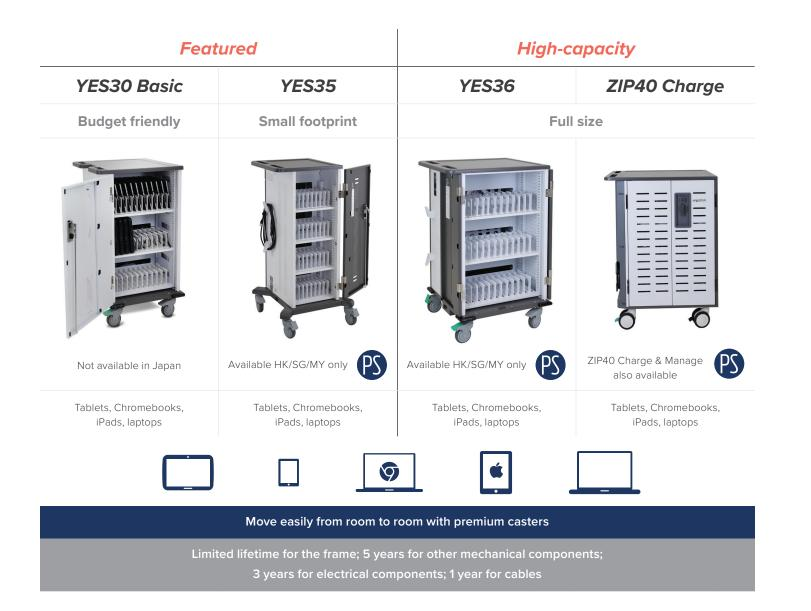
No two days are the same, so the flexible designs evolve with your lesson plans. As movement innovators, we've designed our ChargeFit systems to work with a variety of accessories and environments for you to decide where and how you want to ChargeFit.

# **CHARGEFIT**<sup>™</sup>

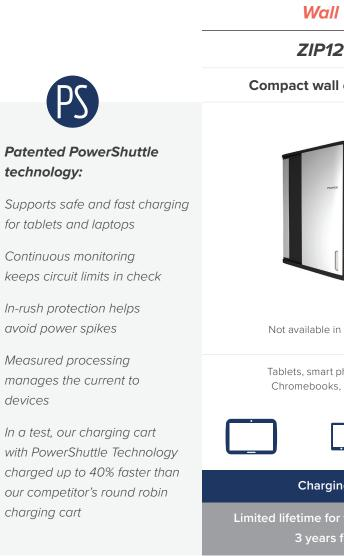








# CHARGEFIT



Our professional-grade ChargeFit designs combine durable construction with extensive testing to help keep students, staff and devices safe.



Wall	Desktop	
ZIP12	ZIP12	
act wall cabinet	Compact desk cabinet	
available in Japan		
ets, smart phones, romebooks, iPads	Tablets, smart phones, Chromebooks, iPads	
Charging cabinets save valuable education space		
	rs for other mechanical components; ponents; 1 year for cables	



matters most—your students.

LearnFit™

Mobile desk for education



WorkFit<sup>™</sup> Elevate<sup>™</sup>

Charge devices faster to power your digital classroom Do more than just charge your classroom devices. With adjustable

Chromebooks or 30 full-size laptops for all of your learning needs.

It ships fully assembled to give you more time to focus on what

dividers, you have the flexibility to fit up to 40 tablets and



**Neo-Flex<sup>™</sup> MMC** 

Mobile media cart

**Explore our other education products** 

Flexible screen views	

**Monitor Arms** 

# LEARN -

Our LearnFit family of height-adjustable, mobile desks allows students, teachers and colleagues to break free from constraints that hinder creativity and success, so they can thrive as they learn and work. These kinetic environments drive collaboration across the entire school to support 21st century learning.

From supporting greater focus to building flexible classroom spaces to contributing to positive academic performance, LearnFit creates personalised learning experiences that set the foundation for a lifetime of well-being.

64







#### LearnFit Sit-Stand Desk

Transform classrooms, conference rooms or common areas into active spaces with flexible seating using the LearnFit mobile desk.

Lift	40.6 cm
Weight Capacity	≤ 7 kg
Worksurface Height	Tall 84–125 cm
Worksurface Height	Short 73.7–114 cm
Worksurface Dimensions	61 x 56 cm
Base Footprint	61 x 56 cm

Part Number / Color Sit-Stand Desk, Tall 24-481-003 / Grey & Silver Sit-Stand Desk, Short 24-547-003 / Grey & Silver







#### Take your teaching on the move: TeachWell<sup>™</sup> Mobile Digital Workspace

Break away from your desk or podium with the TeachWell Mobile Digital Workspace. This compact hub stores all your technology on a height-adjustable platform that lets you choose how you instruct today's learners. Move from desk to desk or quiet corners to drive engagement and collaboration.

Lift	51 cm
Weight Capacity	See website
Worksurface Height	Minimum 81 cm
Worksurface Height	Maximum 132 cm
Worksurface Dimensions	79 x 53 cm
Base Footprint	73 x 53 cm

Part Number / Color 24-220-055 / Graphite Grey





## We Don't Just Stand Behind Our Products. We Stand Behind You.

Ergotron's high-quality products are backed by specially trained support professionals and optional extended service programs that protect your business investment and enhance ongoing product performance for years to come.

#### AVAILABLE SERVICES:











Download additional resources at ergotron.com APAC Customer Care: apaccustomerservice@ergotron.com © Ergotron, Inc. revision 2024.04.18 Literature designed in the U.S.A. and printed in China. Content subject to change. Ergotron devices are not intended to cure, treat, mitigate or prevent any disease. Patent information available at www.ergotron.com/patents

870-01-021-EO